Programming: Variables and Expressions

CPSC 217: Introduction to Computer Science for Multidisciplinary Studies I Fall 2020

Jonathan Hudson, Ph.D Instructor Department of Computer Science University of Calgary

Tuesday, September 8, 2020



Variables

- Computers manipulate data of different types:
 - Integers, real numbers, strings, and many more
- Variables are used to store data in a particular format determined by the type
- A piece of memory is allocated to a variable.
- The actual information and size of the information is determined by the type.
- Variables and the information stored in it will be destroyed when the program terminates.





Variables

- Some standard primitive variable types:
 - **Integer** (e.g., a = 100)
 - **Floating point** (e.g., b = 3.14)
 - Strings (e.g., str = 'Hello World!')
- Variable initialization:
 - <name of variable> = <data to be stored in the variable>
- In Python, the format of the data also determines the type of the variable.
- Function "type" is used to find a variable type
 - Try: print(type("Hello, World!"))



Values

• Use function type to find out what class a value falls into:



Using Variables

Assignment

- a = 100
- b = 3.14
- str = "Hello World!"

Use them in expressions

- a = a * a \rightarrow a = 100 * 100 = 10000

- a = a * b \rightarrow a = 10000 * 3.14 = 31400

Printing

- print (a)
- print (b)



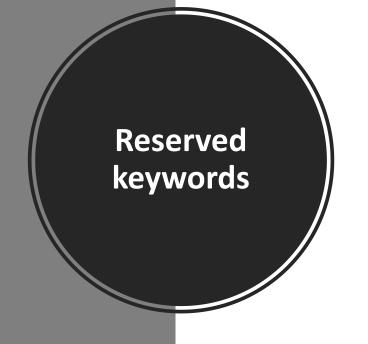
Naming



Variable Naming

- Python naming convention:
 - Names must start with a letter (e.g., a, ..., z, A, ..., Z) (can also start with _)
 - A name may contain any letter, any number (0, ..., 9), and the special character "_"
 (underscore).
 - White spaces and signs with special meanings (e.g., "+", "-", "*", "/") are not allowed.
- Case sensitive "sum" is different than "Sum"
- Cannot use reserved keywords.
- Legal variable names: FooBar, X15Y, this_is_a_variable
- Illegal variable names: 42Bars, How Much, Foo-Bar, Var\$
- ALL CAPITALS is used to indicate a constant where value won't change (not enforced)





and	as	assert	break	class	continue
def	del	elif	else	except	exec
finally	for	from	global	if	import
in	is	lambda	nonlocal	not	or
pass	raise	return	try	while	with
yield	True	False	None		

- Cannot be used as variable name
- This list can change as Python updates.
- We will learn the use of most of these keywords in this course.




Variable Naming

- Style requirement:
 - Use meaningful names for readability.
 - Balance between brevity and descriptiveness

IndexToDatabseOfMyCourses (too long)
IndexToCourseDB (better)
INDEXTOCOURSEDB (hard to read)



Variable Naming



- Avoid using variables that are only distinguishable by case
- (e.g., don't use "Sum" and "sum" in the same program)
- Common practice: keep variable names in camel case.
- sumNetProfit



Meaningful names

- Use Meaningful names for anything that you create when programming
- If a name is meaningful to human it is not necessarily meaningful to computer

For computer there is no difference between

Average = 10 and Ave = 10 and Jonathan = 10

They all require same space in memory.

Guess what this code is about!

M = 100

G = 0.2

P = M*G



Which one do you prefer?

m = 100

g = 0.2

p = m*g

miles = 100

gasGallons = 0.2

usedGas = miles * gasGallons

→ Always use meaningful names!



Constants and Magic Numbers



Constants

- Constants

 Variables whose values should not be changed
- Can be any type (e.g., Integers, real numbers, strings, ...)
 - In other languages: Java and C/C++, this is enforced
 - In Python, the programmer should not change the value of a constant
- Constants are names using upper case e.g., PI = 3.1415



Constant changing value

- Constant in Java, C or C++
 - MY_CONSTANT = 100
 - MY_CONSTANT = 12

Illegal operation, Cause error

- Constant is Python
 - MY_CONSTANT = 100
 - **MY_CONSTANT = 12**

Does not produce an error but a very bad style

Do NOT change a constant value once you define it!



Magic numbers

If I need to change the tax rate to 0.07 percent:

Not clear what is this Higher risk to make a number mistake afterTax1 = 50000 - (50000 * 0.05)afterTax2 = 70000 - (70000 * 0.05)afterTax3 = 80000 - (80000 * 0.05)unitAmount = 0.05This is not the same number! No find and replace



Using constant instead of magic numbers

Low risk to make a mistake

```
TAX_RATE = 0.05

Clear definition of numbers
```

```
SALARY1 = 50000
SALARY2 = 70000
SALARY3 = 80000
```

```
afterTax1 = SALARY1 - (SALARY1 * TAX_RATE)
afterTax2 = SALARY2 - (SALARY2 * TAX_RATE)
afterTax3 = SALARY3 - (SALARY3 * TAX_RATE)
unitAmount = 0.05
...
```

No mistake when rate is changed

No need to search and replace



Why use constants

Program becomes easier to understand and maintain

All references to the constant can be change by one single modification in constant initialization

Using constants is another way for being intelligently lazy!

Expressions



Expression

- An expression is a combination of values, variables, operators, and calls to functions.
- Composed of operators and operands
- Evaluation produce a result
- **1+1** → 2
- **len("hello")** → 5
- Expressions can appear on the right-hand side of assignment statements.
- A value or a variable all by itself is a simple expression.

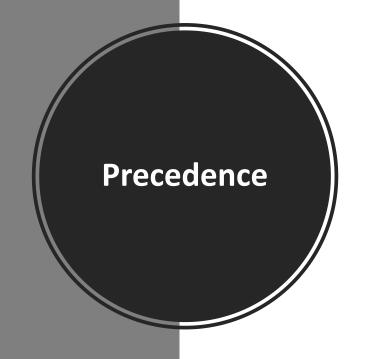


Operators and Operands

- Operators are special tokens that represent computations like addition, multiplication and division. The values the operator works on are called operands.
- Operates:
 - +, -, *, / → are clear
 - ** \rightarrow exponentiation
 - // → integer division
 - % → remainder

Precedence





Order	Operations	Precedence
1	()	Highest
2	x ** y	
3	-x, +x	
4	x * y, x / y, x % y, x // y	
5	x + y, x - y	
6	=	Lowest

The order of evaluation is determined by operator precedence (highest -> lowest)

Note: Negation to immediate to right of exponentiation has precedence

$$2 ** -1$$
 is $\frac{1}{2} = 0.5$



Note

What is the output of the following expression?

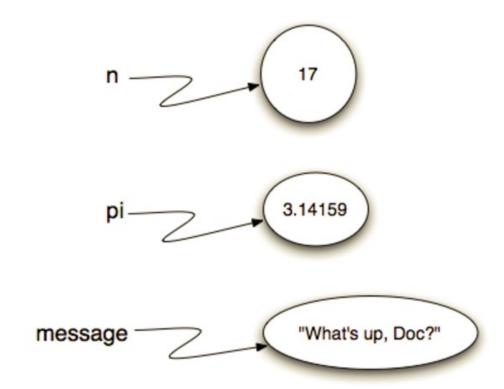
$$(16 - ((2 * 5) // 3)) + 1 \rightarrow 16 - 3 + 1 = 14 \leftarrow Correct$$

 $16 - (((2 * 5) // 3) + 1) \rightarrow 16 - (3 + 1) = 12 \leftarrow Incorrect$



Values, Variables, Statements and Expressions

- Value **type**: string, integer, float,...
- Variables: for keeping values
 - Naming Convention
- **Statements**: while, for, if, import,...
 - result doesn't change value in a program
- Expressions: combination of values and variables using operators and calls to functions
 - Produce results



Onward to ... writing a program.



